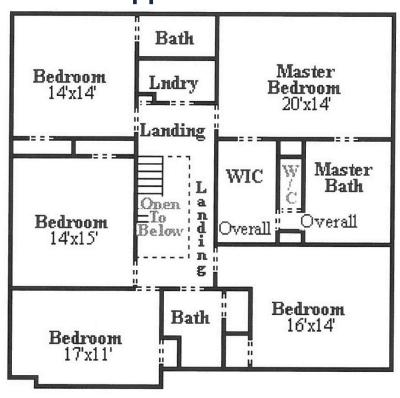




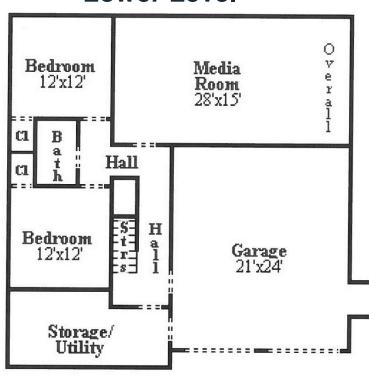
5206 Belvoir Drive

BETHESDA, MD 20816 \$1,499,000

Upper Level



Lower Level



Well maintained colonial style home on a cul-desac street just off Massachusetts Avenue. Close-in location convenient to Downtown DC. Rare opportunity for a nearly new home in this terrific neighborhood served by Walt Whitman High School.

Property Details 7 Bedrooms 4 Bathrooms 1 Half Bath Approx. 5,000 sq. ft. of finished living area

Lot size: 6,302 square feet (.15 ac) Real property tax and other non-tax charges that a new owner will expect to pay in the first full fiscal year of ownership are estimated to be \$15,146.

ROBERT JENETS

Cell: 301-257-3200

Stuart & Maury, Inc. Realtors



Email: Robert@robertjenets.com



All information deemed reliable,

ROBERT JENETS

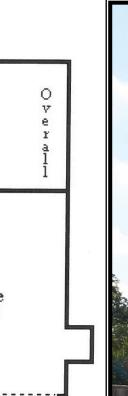
Stuart & Maury, Inc. Realtors 4833 Bethesda Avenue #200 Bethesda, MD 20814

Office: 301-654-3200 Cell: 301-257-3200

Robert@robertjenets.com More information and photos may be found at: www.robertjenets.com.







DESCRIPTION:

Glen Mar Park is a desirable neighborhood located just off Massachusetts Avenue in Bethesda only about a mile and a half from the District of Columbia border. This close proximity allows for an easy commute into downtown Washington by car or via bus transportation from a stop that is only a few blocks from this house. The neighborhood park is a short walk away and offers a tennis court and playground equipment for the youngsters. Within about a mile are shopping centers with grocery stores, banks, coffee shops and all the local services that one appreciates being so nearby. Also close by is the popular **Crescent Trail** which is treasured by the many people who use it daily for hiking and biking into thriving downtown Bethesda or in the other direction all the way to Georgetown.

This exciting home **built in 2007** offers approximately 5,000 square feet of finished space which includes **five bedrooms on the second level** along with **three bathrooms**. The master bedroom has a tray ceiling, walk-in closet and a **luxurious bathroom**. The other bedrooms are sizable as well and have ample closet space.

The main entry foyer opens to a **center hall** that leads back to the **breakfast area** which is situated conveniently between the **gourmet kitchen** and the **family room**. The kitchen has 42" cherry cabinetry, granite countertops and stainless steel appliances. The family room has a gas fireplace and French doors that open to the back yard.

There is a **butler's pantry** off the kitchen that leads to the **separate dining room** and across the foyer is the **living room** which has a wood-burning fireplace. The floor plan also provides a first floor **office** and, of course, a **powder room**.

The lower level has a large **recreation room** plus **two more** finished rooms that qualify as **bedrooms**, to be used as you like. Here you will find the **4th full bathroom** and a utility room as well as the **two-car garage**.

Life along the Massachusetts Avenue corridor is good and those of us who live here find it to be just the right blend of suburban tranquility and close-in convenience. Enjoy the arts and crafts at Glen Echo Park or a walk along the C&O Canal towpath or walk into downtown Bethesda. Not bad!







Main Level

